

DESIGNER

INCLUSIONS





For contemporary style and quality

When you want to create a home environment that represents a true reflection of who you are and contemporary styling remains key, the H2: Designer inclusions package offers a distinctive range of inclusions with a level of flexibility that is sure to satisfy the most discerning of tastes.



Contents





Visit hudsonhomes.com.au



VIRTUAL TOURS

Experience all of our display homes through our 3D and video virtual tours.



OVER 200 FLOORPLANS

Discover our full range online and find a design as unique as your family.



FREE ONLINE QUOTE

Get a FREE customised quote emailed to you via our online Quick Quote.

JOINERY

.....

The finest finishes and features have been carefully selected to enhance both style and functionality.

LET YOUR IMAGINATION RUN WILD

SEPIA

111

108 Jun 100

Visit our Spectrum Design Studio to customise your kitchen with hundreds of colour and style options.

* Spectrum Design Studio for NSW built homes only

Gourmet cabinets to suit any taste and style

Your H2 kitchen comes with fully lined cabinets, finished with a single colour square edge laminated door fronts, panels and kickboards, in your choice of decorative finish.



Images are indicative only. Options available are from H2 builder's range at the time of selection appointments.

STORAGE

Pantry (where applicable) Four white melamine shelves.

Scullery (where applicable)

Matching kitchen finishes and fixtures with a single bowl sink.

Additional cabinets included

Make the most of your kitchen space with a matching fully lined cabinet above your fridge.

DESIGNER QUALITY FINISHES



Seamless overhead cupboards

Fully lined white melamine overhead cupboards finished with square edge coloured 'seamless' melamine door fronts.



Bank of 4 fully lined drawers

On metal drawer runners finished with square edge laminated coloured drawer fronts, with cutlery tray to top drawer.



Kitchen bulkheads Painted plasterboard finish over all cupboards to upgrade your kitchen's overall look.



Standard fridge opening Designed to fit a standard double door fridge with a matching fully lined overhead cabinet.



Soft close Soft close feature to all kitchen drawers and cabinets.

WIDE RANGE OF DOOR HARDWARE

Your choice of stylish handles to lower cabinet doors and drawers from H2 range.



QUALITY SURFACES

Durable surfaces give your kitchen a smart, tactile elegance that stands the test of time.

EXPLORE A WORLD OF CHOICE

With over 90 different tile and benchtop options, you will be sure to find your perfect style match in our Spectrum Design Studio.



Custom stone benchtops with a tiled splashback

20mm stone benchtop in your choice of colour, design and profile. Plus, your choice of tiled splashback to underside of overhead cabinets.

Images are indicative only. Options available are from H2 builder's range at the time of selection appointments.





Overmount drop-in double bowl sink

Clark Polar range overmount drop-in double bowl sink with two (2) chrome basket wastes.



Sink mixer

This durable design mixer with easy grip handle style is made to last.





QUALITY APPLIANCES

Form and function are the key to making the heart of your home work.





Stainless steel built-in microwave oven with trim kit

Stainless steel dishwasher

YOUR CHOICE OF OVEN & COOKTOP



Stainless steel dual fuel freestanding cooker

The home cook's delight, with an impressive width that makes it easy to get things in and out of the oven. With five gas burners, you will be able to cater for any occasion.

YOUR CHOICE OF RANGEHOOD



Stainless steel integrated rangehood with lighting

Stainless steel canopy rangehood with LED lighting



OR





Stainless steel cooktop and electric oven

For those that enjoy a sleek, modern look, you can choose between a cooktop and oven combination in lieu of the freestanding cooker. You can nominate whether you prefer an electric or gas cooktop (where gas supply is available), and the 900mm is large enough for any entertainer.



Basin

Your choice of semi-recessed, inset or above counter basin with straight lines that integrates seamlessly with your cabinetry and features a chrome pop-up plug.

VANITY AND ACCESSORIES



Tiled splashback Ceramic tiles to vanity splash back to 200mm high.



Vanity mirror NSW: A frameless polished edge mirror. QLD: A micro-edged mirror.



Basin mixer Your durable chrome mixer with an easy grip style is made to last.



Door handles Your choice of vanity door handles from the H2 range.

VANITY

Personalise your bathroom vanity with selection of cabinet and tile finishes.

Contemporary vanity design

Contemporary floating style vanity design with shadowline feature to front and 20mm stone benchtop in your choice of colour, design and profile.

Images are indicative only. Options available are from H2 builder's range at the time of selection appointments.



EXPLORE A WORLD OF CHOICE

With over 90 different tile and benchtop options, you will be sure to find your perfect style match in our Spectrum Design Studio.

*Spectrum Design Studio for NSW built homes only.

SHOWER SCREEN



Semi-frameless shower screen

Semi-frameless shower screens with pivot door, chrome trim and clear laminated glass.

SHOWER NICHE



Tiled shower niche Tiled niches (600x300mm) to two showers of your choice.

TAPWARE



Shower rail

Features an ergonomic hand shower bracket with push button for easy height adjustment.

WASTES



Chrome basin waste Provides a matching look to your H2 designer basins. Separate plug is provided.



Bath spout

A sleek design with a polished chrome surface to compliment your modern bathroom.



Matching Wall mixers

Shower and bath wall mixer features a polished chrome mixer with clean lines and smooth surfaces for a contemporary finish.



Smart tile shower floor waste Integrated floor waste compliments your modern new home.

BATHS



Freestanding bathtub

1775mm acrylic white bath tub to one bathroom (where suitable, otherwise 1580mm)

ND



Built-in acrylic bathtub

Additional 1675mm acrylic white bath tub to additional bathrooms (*where suitable, otherwise 1525mm*)

SHOWER AND BATH

Relax and unwind in your contemporary bathtub and shower.











Double towel rail

Contemporary design for a sleek look, easy installation and fuss-free maintenance.

Toilet roll holder A modern design to suit your other accessories.



Smart tile floor waste Integrated floor waste compliments your modern new home.



Light, heating and fan Combined fan/light/heater (2 bulb) unit to bathroom & ensuite (non ducted)

Exhaust fan

Powder room exhaust fan where applicable (no window)



Coupled toilet Soft close coupled toilet suite with Cleanflush[®] technology.

CUSTOMISABLE FINISHES

No detail is overlooked in your new bathroom design.



Add your personal touch with your choice of bathroom tiling

Your choice of ceramic wall tiles to shower area to 2100mm high. Ceramic floor tiles to bathrooms and ensuites with skirting to 300mm high, and 150mm high skirting to separate toilets and powder rooms. Ceramic tiles to the bath hob and riser to 500mm high with a chrome edge trim, where applicable. Bath splashback tiling to your walls up to 400mm high.

Images are indicative only. Options available are from H2 builder's range at the time of selection appointments.

*Spectrum Design Studio for NSW built homes only.





FIND THE PERFECT TILE FOR YOU

Classic or modern? The choice is yours. We have hundreds of tile options to suit any style in our Spectrum Design Studio.

LAUNDRY

Take the stress out of laundry time with a range of contemporary fixtures and finishes.



Fully lined laundry cabinet

Contemporary built-in laundry cabinet (1200mm long), finished in your choice of colour to door fronts, panels and kickboards, along with a 33mm laminated coloured (NSW) or 20mm stone (QLD) benchtop.



Large stainless steel tub

45L stainless steel drop in tub, integrated into your laminated laundry cabinet, which has been customised in your choice of colour finish.



1

Sink mixer

This durable design mixer with easy grip handle style is made to last.



Laundry door

Bring natural light inside with a solid core door with painted finish and clear glazing.

Lever door handle

Lock up securely with a keyed door handle and a double cylinder deadbolt lock.



Oyster style light fitting

Durable and reliable light lets you find your way around at any hour.



Exhaust fan

Standard non-ducted exhaust fan on single storey or laundry with external access. Ducted included on double storey or where laundry has no external access.



Power and water provisions

Concealed under-tub washing machine taps for added laundry utility. A double power point is also included for all your ironing and white goods needs.



Ceramic tiled splashback Protect your laundry walls with your choice of ceramic splashback tiles

behind the tub, up to 300mm high.



Ceramic tiling to laundry floor Your choice of ceramic tiling to the laundry floor with matching tile skirting to 300mm high.



Smart tile floor waste

Integrated floor waste compliments your new home by seamlessly blending in with your choice of floor tiling.



QUALITY FLOORS THROUGHOUT

From the ceiling to the floor, your new home will have quality construction at every touchpoint.

Modern ceramic tiles to match your lifestyle

Your choice of ceramic tiles to entry, hallway, family, kitchen and meals areas.

Soft, contemporary carpet for any taste

Your choice of carpet to all other internal areas including staircase to two storey designs.



DESIGNER OPTIONS YOU CAN FEEL

Make the right choice for your flooring in our Spectrum Design Studio where you can touch and feel the quality of our wide range of options.

Images are indicative only. Options available are from H2 builder's range at the time of selection appointments. *Spectrum Design Studio for NSW built homes only.

HIGH CEILINGS



Plenty of room to move with high ceilings

Both single and double storey homes feature high ceilings measuring 2590mm, giving your new home a sense of spaciousness and letting more natural light flow throughout.

STAIRCASE



Staircase to double storey designs only

Solid staircase with pine timber handrails, newel posts and cappings with Dulux gloss paint finish. Black powder coated square steel balusters. Carpet on treads and risers to match the internal areas of your home.

WALLS



Skirting and architraves

67mm x 18mm skirting and architraves with painted finish in your choice of profile and colour.

PAINT

MAKE YOUR STYLE STATEMENT WITH COLOUR

Let your home reflect your style with your choice of paint to the walls and ceiling





Cove cornice

90mm cove cornice throughout your home, excluding bathrooms



LIGHTING AND ELECTRICAL



Garage lighting Twin-tube (NSW) or single-tube (QLD) fluorescent light fittings.




Oyster style light fittings

NSW: LED to kitchen, bedrooms and living areas. QLD: LED globes to kitchen, living and alfresco areas. LED downlight to porch and outside laundry (where allowable



Light switches throughout Vertical or horizontal white wall mounted light switches.




Power points throughout

Double power points throughout with singles to dishwasher and microwave.



TV outlet points 2 TV outlet points for single storey, 3 TV

outlet points for double storey.



1 telephone point



2 data points1 data point for single storey, 2 data points for double storey.



Smoke detectors Hard-wired and interconnected smoke detectors with back up battery.



Bedroom fans 1200mm 3 blade metal fan with light. (QLD only).



NBN Ready You'll be ready to stream to your heart's content with provision for NBN (subject to availability).

YEAR-ROUND COMFORT

Enjoy year-round comfort with a day/night ducted air conditioning system (suitable to the size of the home).






Enjoy some peace and quiet with our stylish door furniture options.

2040mm high hollow core Hume Linear panel doors

With privacy locks (Bathrooms, Ensuites, Powder Rooms and Master Bedroom), and Dulux gloss paint to all timber work including doors, architraves and skirting.



Lever door hardware NSW: Available in a satin brushed chrome or polished chrome finish



Chrome finish door hinges

Hinges to each internal door (lift-off hinges where required).



Door stops throughout All internal doors come with door stops.



WARDROBES





Mirrored sliding doors 2100mm high aluminium semi frameless mirrored sliding doors to built in wardrobes.

Wardrobe doors to match internals 2040mm high hollow core Hume Linear doors with painted finish (match internal doors).



Wardrobe shelving Single white melamine shelf with white hanging rail and bank of 3 drawers to wardrobes and walk-in-robes.

LINEN CUPBOARD



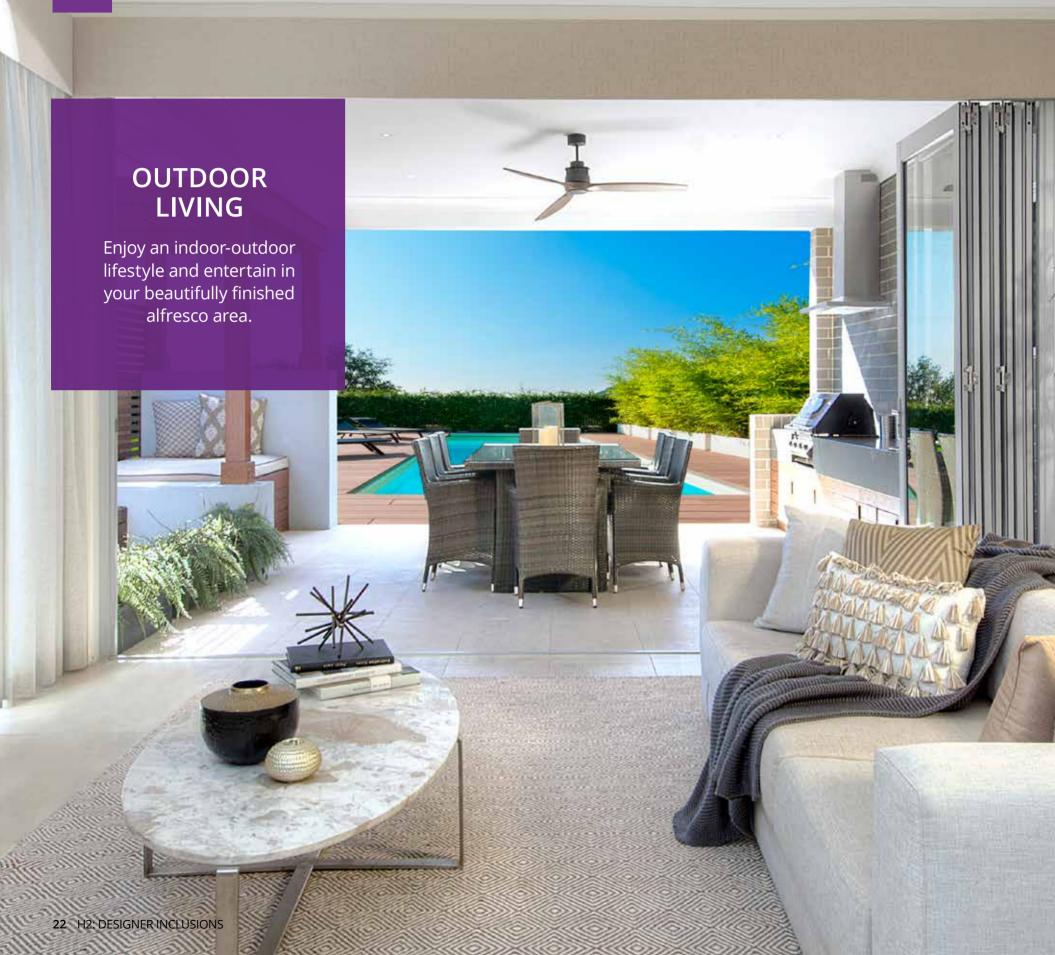
Linen cupboard doors to match 2040mm high hollow core Hume Linear panel with painted finish to linens (match internal doors).



Four white melamine shelves Provide easy storage for your all your family linens (designed to standard plans).

STORAGE

You'll have plenty of room for your clothing, linens and small items.




ALFRESCO CEILING



Well-finished alfresco ceiling

You are protected from the weather with 10mm water resistant plasterboard ceiling linings to Alfresco area under the main roof.

ALFRESCO FLOOR



Tiled alfresco floor

Choose from a wide range of ceramic tiles to the Front Porch (NSW), Balcony and Alfresco area with a 150mm riser tile to external edge.

ALFRESCO AND PORCH LIGHTING



Alfresco lighting Clean style light fittings with LED globe to alfresco areas.



External entry lights

Find your way around with front porch (LED in QLD) and outside Laundry light (QLD).

EXPAND YOUR LIVING SPACE OUTSIDE

Fully finished and tiled porch (NSW) and alfresco included with every Hudson Home.



FACADE



Single Storey Classic Facade Included as standard, no matter which home design you choose.



Double Storey Classic Facade Included as standard, no matter which home design you choose.

Brickwork options for the Australian environment

Make a stylish first impression with your choice of bricks.

Also includes

- Your choice of flush, raked or ironed mortar joints
- Face brick infill over garage door
- External wall using brick veneer wall system

Images are indicative only. Options available are from H2 builder's range at the time of selection appointments.



ROOF



Concrete tiles Your choice of concrete roof tiles.



Steel roofing Steel roofing in your choice of colour from builder's range.



Reflective foil insulation

Reflective foil insulation (sarking) to underside of roof tiles or steel roof.



Two rotary roof ventilators Increase natural airflow durable ventilators in your

choice of colour.

MATCH YOUR STYLE

Mix and match tile and brickwork options until you find the perfect combination in our Spectrum Design Studio.

* Spectrum Design Studio for NSW built homes only.



Matching Fascia, gutters and downpipes

Designed to look great and protect your home from the changing Australian climate. Painted UPVC 90mm downpipes to match your fascia and gutters.




450mm fibre cement eaves lining

Sturdy cement lining to your wide eaves (including front porch) add the finishing touch.

EXTERNAL DOORS

Front entry door

Your choice from nominated door range. Solid core front 2040mm x 820mm entry door with clear/ translucent glazing with painted finish and weather seal.





Single sliding door to family room With powdercoat finish in your choice of colour.



Front door handle

Rectangular or circular lever door handle with deadlock is available in a satin brushed chrome or polished chrome finish.

WINDOWS



Aluminium frames With powdercoat finish in your choice of colour.



Keyed locks Keep your home secure with keyed locks to all windows in your home.



Obscure glass windows Obscure glass to bathroom, ensuite and separate toilet (where applicable).



Fly screens With fibreglass mesh to all opening windows and rear sliding door.



Arrive in style with an automatic garage door

Your H2: Designer home comes with a 2100mm high* sectional garage door in your choice of colour and style. Also includes an automatic opener and two remotes.

*Width as shown on plan.



Images are indicative only. Options available are from H2 builder's range at the time of selection appointments.





DOORS AND WINDOWS

Make a stylish first impression for friends and family with a wide range of external options.



FRAME



Frames, trusses and waterproofing

- Radiata pine prefabricated frames and trusses to suit plans (stabilised radiata pine stud walls)
- T2 termite treated pine (QLD only)
- Waterproofing to all wet areas and external balcony areas

FOUNDATIONS



Solid concrete slab

- Structural bored concrete piering as required by structural engineer
- Internal drainage and plumbing
- Smooth finish to garage
- Termite treatments to slab penetrations and perimeter



Termite Protection

- 50 year warranty from date of installation
- Conforms to all Australian building
 authorities and standards

INSULATION



External walls

NSW: R2.0 glasswool insulation batts to suit BASIX requirements (excluding garage) QLD: Sarking to external walls

Ceiling insulation

NSW: R3.5 glasswool insulation batts to suit BASIX requirements (excluding garage) QLD: R3.0 glasswool insulation batts

ELECTRICAL, PLUMBING AND GAS



NBN provision

Get the latest in Australia's internet services with NBN. Telstra network provisions included where NBN unavailable.



Roof mounted TV antenna

This Super Multiband UHF antenna consists of 45 elements for reception of UHF channels 21-69 in medium type reception areas.



Electrical meterbox

Electrical meterbox with single phase metering equipment. Includes RCD safety switch and circuit breakers to meter box.



Metal water tank (NSW only)

3,000L metal water tank with pump and mains water diverter or reticulated recycled water to suit site and BASIX requirements.



Hot water system NSW: 26L hot water heater. QLD: 170L electric heat pump.



2 external garden taps 1 potable water, 1 rain or recycled water (NSW) or 2 potable water (QLD).



1 gas bayonet to living (NSW only) Subject to availability of natural gas. WE INCLUDE CONNECTIONS OF ALL YOUR SERVICES TO MAINS AS REQUIRED



ALL SITE COSTS ARE INCLUDED SO THERE ARE NO SURPRISES*

Site Contour Survey by registered surveyor

Site preparation including Bulk Earthworks

EVERY LAST DETAIL COVERED

- Sediment Control as required by Statutory Authorities

for Site Leveling (up to 1m site fall)

- Roof edge safety rail to WHS regulations
 - Temporary fencing to WHS regulations
 - Scaffolding to WHS regulations
 - Temporary all-weather access to crossover
 - Connect sewer, water, power and gas services to mains as required

*Site costs for a standard, cleared residential block with up to 1m fall across the building platform and to M class slab classification

WE'LL KEEP YOU IN THE LOOP **Through Every Step**





PREPARATION AND LODGEMENT

- Council Development Application (DA), including drafting of architectural plans and all applicable fees (NSW only)
- Preparation and lodgement of Construction Certificate (CC), including drafting of construction drawings and all applicable fees (NSW only)
- Certifier Building Approval (QLD only)
- Site Contour Survey by registered surveyor
- BASIX (Building Sustainability Index) energy assessment report (NSW) or Energy Efficiency Report (QLD)



WE TAKE CARE OF ALL THE PAPERWORK

- Statement of environmental effects
 (NSW only)
- Home Owners Warranty insurance
- Water Authority application fees
- Structural Engineers certification for foundations and concrete slab
- Certification for window and glass, electrical compliance, waterproofing and pest control
- Preparation and lodgement for Occupation Certificate (NSW) or Building Certificate (QLD)





POST-HANDOVER SERVICES

- 12 month defect liability period which is looked after by our Service and Warranty department
- 6 year structural guarantee
- Warranties and guarantees for individual appliances and fixtures from manufacturers

EXPLORE A WORLD OF OPTIONS



Our purpose-built Spectrum Design Studio makes the process of selecting your new home's exterior and interior finishes an enjoyable experience.

EXPERT DESIGN ADVICE

Here, our expert design team can guide you through the exciting process of customising your home. With their expert touch, they will help you bring your Hudson Home to life.

The Spectrum Design Studio has been purposely designed to make the process of choosing your new homes interior and exterior as stress free as possible. With your personal Designer, you will make decisions on everything from roofing to carpet.

If the whole idea of selecting each fixture, fitting or colour is a daunting one for you, we have simplified the whole selection process by providing pre-selected options that have been carefully put together by our Designers. As with all things at Hudson Homes, the choice is always yours.







WE'LL BRING YOUR HUDSON HOME TO LIFE



YOUR PERSONAL DESIGNER

Working with your own dedicated Designer, you will be sure to get the inspiration you need to make your new home's style a true reflection of who you are and what you're trying to achieve. Your one-on-one personal consultation guides you through the various options available, while giving you the freedom to decide what's most important to you.

\bigcirc	
\mathcal{S}	

ONE CONVENIENT LOCATION

There's no longer a need to drive all around town looking for the right products in the right colour combinations as all your interior options, from paint to appliances, can now be selected in one convenient location. Our Spectrum Design Studio offers a convenient experience, bringing together a wide range of brands, from high-end designers to budget brands.



LEADING DESIGNER BRANDS

All your favourite brands on display at our Spectrum Colour Studio. Our design team have hand-picked our brands and suppliers to ensure you your new home selections not only look good but are also good quality. With wide ranges from all brands to suit a variety of styles and budgets, the choices are endless.





hudsonhomes.com.au

1300 246 700

Let's be friends

Our FIXED PRICE Guarantee only applies to readily accessible land where our complete site due diligence may be conducted (excludes unregistered land and knock-down, rebuild contracts). Please note that where specific engineering reports are required to complete site due diligence (such as Geotechnical, Hydraulic, Acoustic, Flood and Bushfire requirements) which, in some instances, may only be obtained after the signing of your HIA Building Agreement, the final fixed price amount will be guaranteed AFTER receipt of such engineering reports and design but ALWAYS fixed prior to the commencement of construction. For knock-down, rebuild contracts, Hudson Homes Time Frame Guarantee only applies after the soil testing (Bore Hole Report), contour survey and demolition / removal of site material has been completed and relevant authority approvals have been received. Hudson Homes agrees to complete construction of your new home on time as specified in your signed HIA Building Contract and the conditions therein. Hudson Homes Quality Build Guarantee only applies to new tenders requested after 1/09/2021.

Hudson Homes may amend these specifications and inclusions at any time without notice and reserves the right to supply alternative items of equal quality. Images are indicative only. Photographs and other images used may show fixtures, fittings or finishes which are not supplied by Hudson Homes, or which are only available in some designs, or when selected as additional upgrades at an additional cost. Standard included site costs are for a cleared residential site up to 450m2, with up to 1 metre fall across the building platform, M class slab classification and with all services available at site boundaries (excludes battle-axe and rural sites). No allowance has been made for additional requirements or covenants that may be applicable to individual lots or housing estates. BASIX requirements will be assessed on an individual site basis and additional costs may apply. Please speak to a Hudson Homes New Home Consultant who is able to provide a Tender that specifically outlines the features, finishes and fixtures that you will receive. Correct as at 2/12/2022.